

T-1 (3mm) CYLINDRICAL LED LAMP

WP424IDT

HIGH EFFICIENCY RED

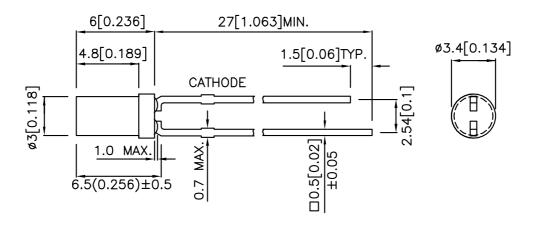
Features

- •CYLINDRICAL TYPE, TOP DIFFUSED.
- •LOW POWER CONSUMPTION.
- •I.C. COMPATIBLE.
- •RELIABLE AND RUGGED.
- •LONG LIFE SOLID STATE RELIABILITY.
- •AVAILABLE ON TAPE AND REEL.
- •RoHS COMPLIANT.

Description

The High Efficiency Red source color devices are made with Gallium Arsenide Phosphide on Gallium Phosphide Orange Light Emitting Diode.

Package Dimensions



Notes

- All dimensions are in millimeters (inches).
- 2. Tolerance is $\pm 0.25 (0.01")$ unless otherwise noted.
- 3. Lead spacing is measured where the leads emerge from the package.
- 4. Specifications are subject to change without notice.

SPEC NO: DSAF2535 APPROVED: J. Lu REV NO: V.1 CHECKED: Allen Liu DATE:APR/18/2005 DRAWN:B.H.LI PAGE: 1 OF 4 ERP: 1101009424

Kingbright

Selection Guide

Part No.	Dice	Lens Type	lv (mcd) @ 10mA		Viewing Angle
			Min. Typ.		2 0 1/2
WP424IDT	HIGH EFFICIENCY RED (GaAsP/GaP)	RED DIFFUSED	3	5	100°

Note:

Electrical / Optical Characteristics at T_A=25°C

Symbol	Parameter	Device	Тур.	Max.	Units	Test Conditions
λpeak	Peak Wavelength	High Efficiency Red	627		nm	I=20mA
λD	Dominant Wavelength	High Efficiency Red	625		nm	IF=20mA
Δλ1/2	Spectral Line Half-width	High Efficiency Red	45		nm	IF=20mA
С	Capacitance	High Efficiency Red	15		pF	VF=0V;f=1MHz
VF	Forward Voltage	High Efficiency Red	2.0	2.5	V	IF=20mA
IR	Reverse Current	High Efficiency Red		10	uA	VR= 5V

Absolute Maximum Ratings at Ta=25°C

Parameter	High Efficiency Red			
Power dissipation	105	mW		
DC Forward Current	30	mA		
Peak Forward Current [1]	160	mA		
Reverse Voltage	5	V		
Operating / Storage Temperature	-40°C To +85°C			
Lead Solder Temperature [2]	260°C For 3 Seconds			
Lead Solder Temperature [3]	ead Solder Temperature [3] 260°C For 5 Seconds			

Notes:

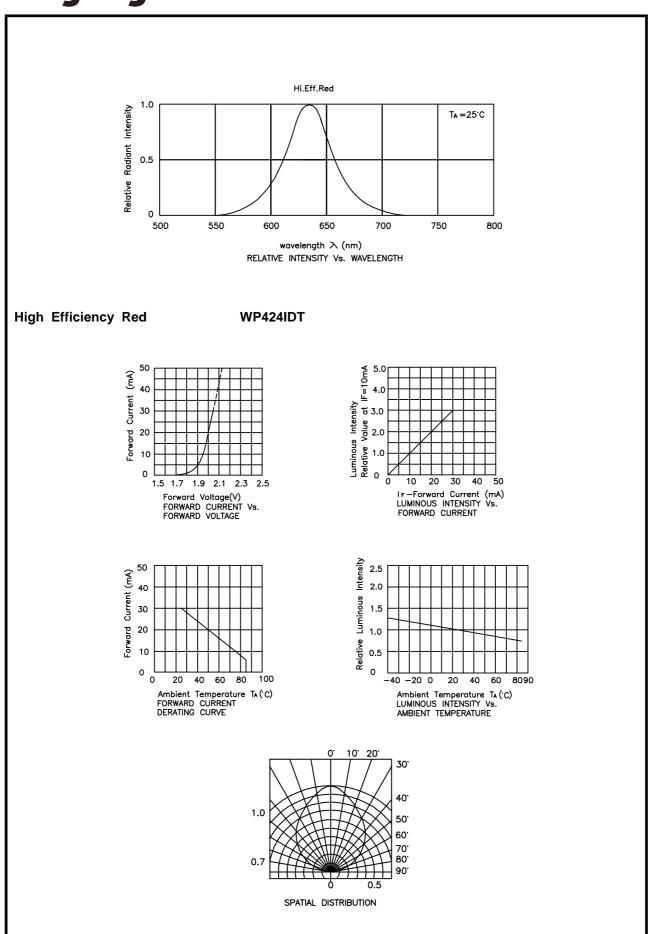
- 1. 1/10 Duty Cycle, 0.1ms Pulse Width.
- 2. 2mm below package base.
- 3. 5mm below package base.

 SPEC NO: DSAF2535
 REV NO: V.1
 DATE:APR/18/2005
 PAGE: 2 OF 4

 APPROVED: J. Lu
 CHECKED: Allen Liu
 DRAWN:B.H.Ll
 ERP: 1101009424

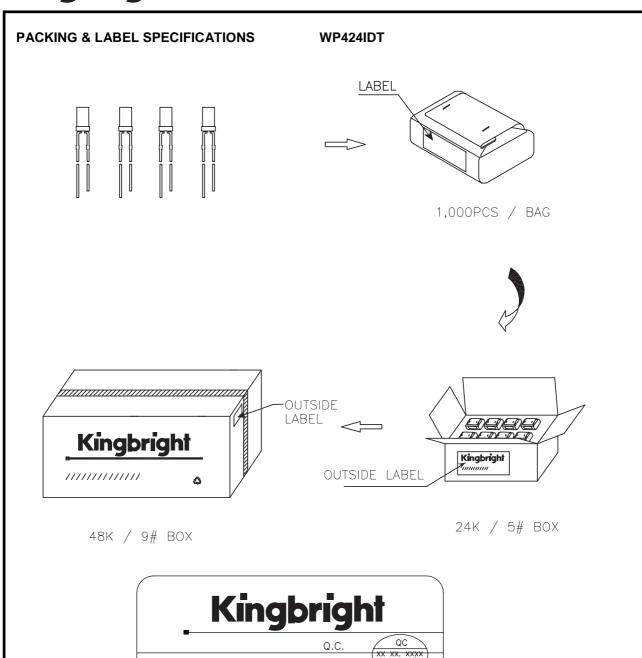
^{1.} θ 1/2 is the angle from optical centerline where the luminous intensity is 1/2 the optical centerline value.


Kingbright



SPEC NO: DSAF2535 APPROVED: J. Lu REV NO: V.1 CHECKED: Allen Liu DATE:APR/18/2005 DRAWN:B.H.LI PAGE: 3 OF 4 ERP: 1101009424

Kingbright





Remarks

If special sorting is required (e.g. binning based on forward voltage, luminous intensity, or wavelength), the typical accuracy of the sorting process is as follows:

- 1. Wavelength: +/-1nm
- 2. Luminous Intensity: +/-15%
- 3. Forward Voltage: +/-0.1V

Note: Accuracy may depend on the sorting parameters.

SPEC NO: DSAF2535 APPROVED: J. Lu REV NO: V.1 CHECKED: Allen Liu DATE:APR/18/2005 DRAWN:B.H.LI PAGE: 4 OF 4 ERP: 1101009424